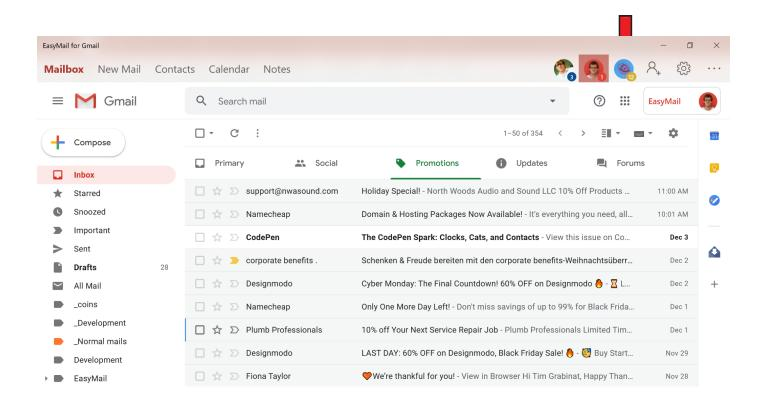
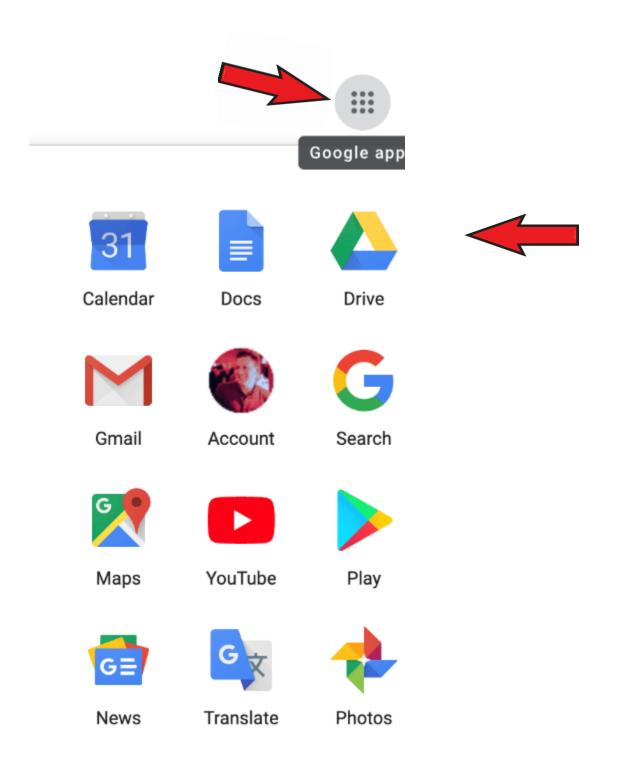


Electronic Portfolio Instructions

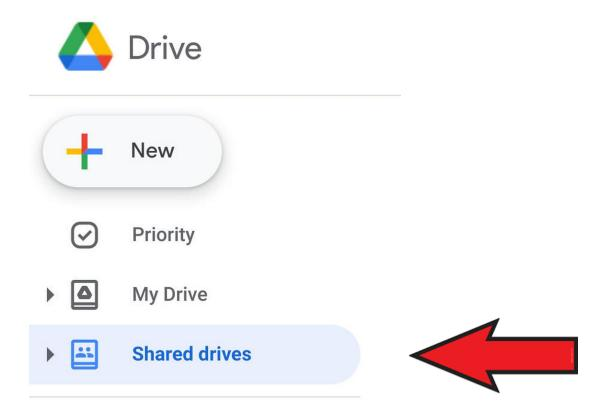
1. Log into your Lindsey Wilson College email account.



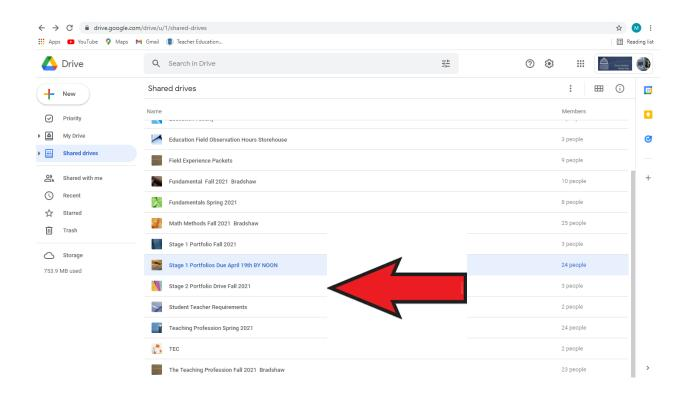
2. Select the box icon and click on Google Drive.



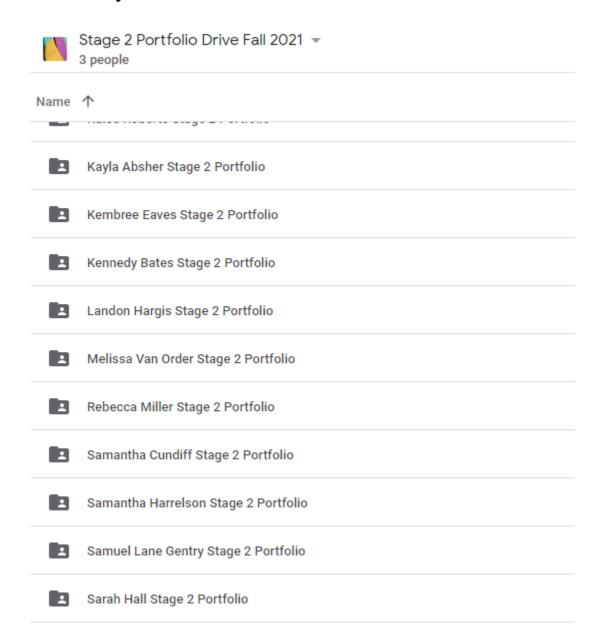
3. Go to Shared Drive.



4. Select Stage 2 Portfolio (SemesterYear)



5. Click on your name.



6. Insert your content into the appropriate files.

Stage 2 Portfolio Drive Fall 2021 >			
Name	↑	Last modified	File size
	1. Letter to the Reviewer	Sep 7, 2021 Jennifer Antoniotti-N	-
	2. KTPS Rationales	Sep 7, 2021 Jennifer Antoniotti-N	_
	3. Unit	Sep 7, 2021 Jennifer Antoniotti-N	-
	4. Professional Growth Plan_	Sep 7, 2021 Jennifer Antoniotti-N	-
	5. Leadership Plan	Sep 7, 2021 Jennifer Antoniotti-N	_
	6. Praxis Registration-Passing Scores Screenshots	Sep 7, 2021 Jennifer Antoniotti-N	_
	7. Demographic Sheet	Sep 7, 2021 Jennifer Antoniotti-N	_